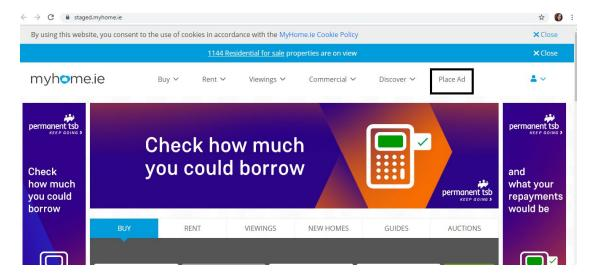
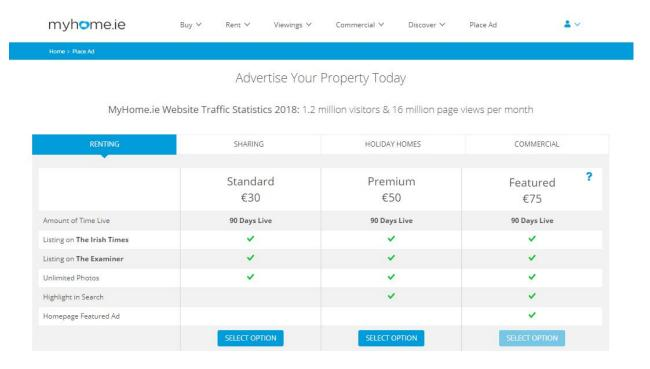
Advertising on myhome.ie

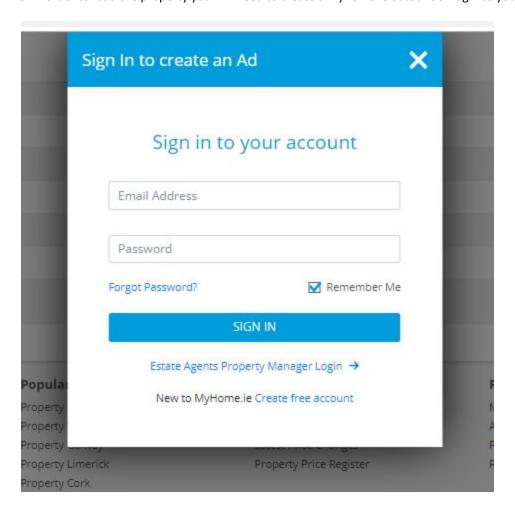
To advertise a rental property on myhome.ie. simply go to www.myhome.ie and select 'Place Ad' as seen below.



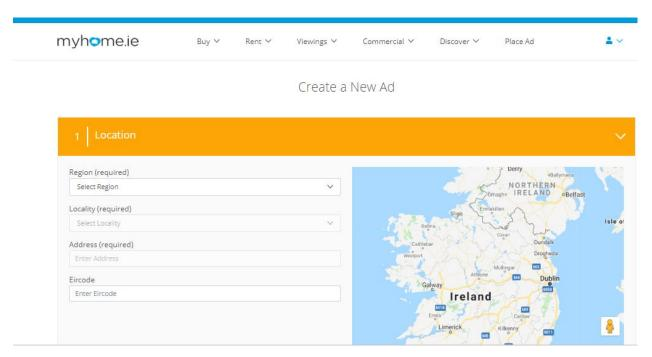
2. You will then have the option to choose the type of rental property you wish to advertise. After you choose this you will be asked to select which 90 day package you would like to purchase. You will see the description of the below advertising options if you hover over the them.



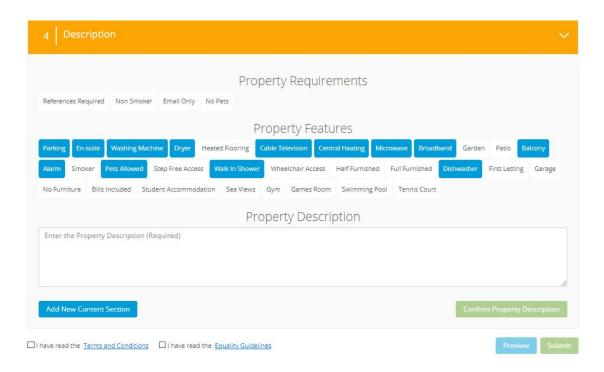
3. In order to load the property you will need to create a myhome.ie account or log into your account.



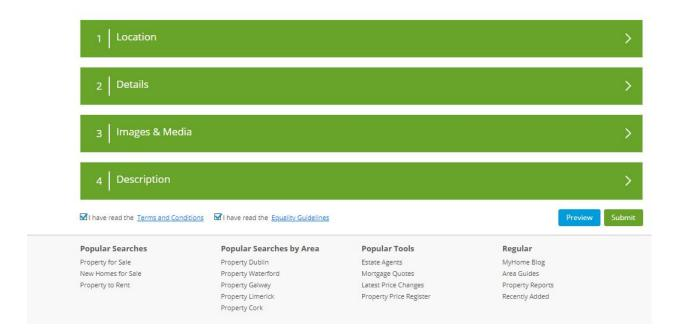
4. Then it's time to enter the property details. First you will be asked to enter the property address and then you will the option to move the map pin to ensure it is correctly identifying your property.



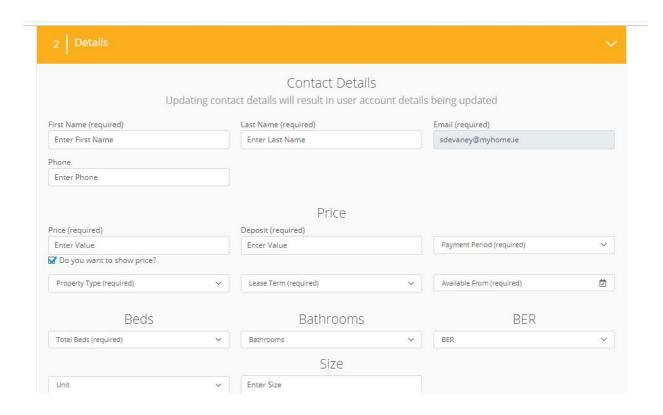
5. Next enter the property details making sure to highlight all the property features. Please read our $\underline{FAQ's}$ to see what is permitted on the description of your property under the Equality Acts 2000 – 2015.



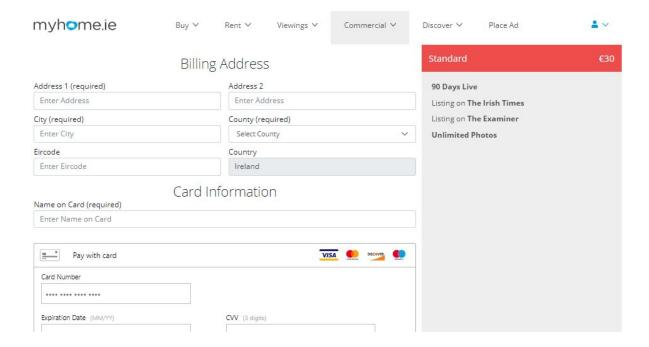
6. You now have the option to preview your ad before it is sent to a member of the myhome.ie team for publishing.



7. Next please enter your contact details so interested parties may contact you.



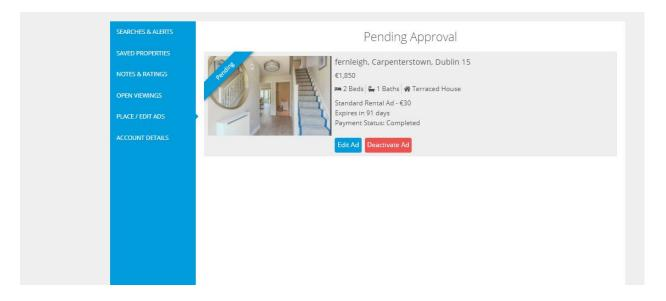
8. And lastly you come to the billing details page where you can make payment for your ad.



9. And now you are the approval page.

Please allow 24 hours* for your ad to be approved and published live on myhome.ie by a member of our team.

If you have any further queries, please contact us on 01 827 9400 or rentals@myhome.ie and a member of our team will be able to help. Please note the myhome.ie office is open mon-fri (exc bank holidays) 9am-5.30pm.



^{*24} hours refers to one business day. Weekends and bank holidays may affect this.